COMP1511 - Programming Fundamentals

Term 3, 2019 - Lecture 6

What did we learn yesterday?

Code Reviews

Sharing our code to learn more and catch mistakes

More Looping C

- More looping code
- Variables in and out of loops
- Doubles and Ints

What are we covering today?

Computers as theoretical tools

- Fundamentals of what a computer is
- How we use memory in C

Arrays

Using multiple variables at once

What is a computer?

At the most fundamental level . . .

- A processor that executes instructions
- Some memory that holds information

The Turing Machine

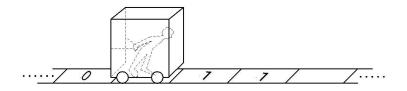
Originally a theoretical idea of computation

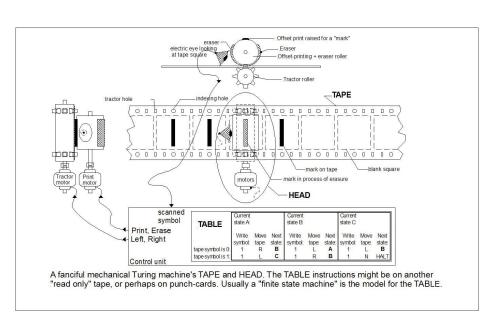
- There is a tape that can be infinitely long
- We have a "head" that can read or write to this tape
- We can move the head along to any part of the tape
- There's a "state" in which the machine remembers its current status
- There's a set of instructions that say what to do in each state

Turing Machines

Some images of Turing Machines

- A tape and a read/write head
- Some idea of control of the head





Images from Wikipedia (https://en.wikipedia.org/wiki/Turing_machine_gallery)

The Processor

We also call them Central Processing Units (CPUs)

- Maintains a "state"
- Works based on a current set of instructions
- Can read and write from/to memory

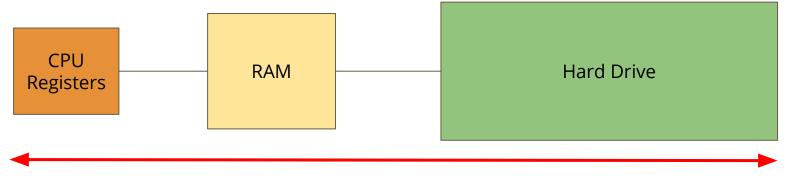
In our C Programming

- State where are we up to in the code right now
- Instructions compiled from our lines of code
- Reading/Writing Variables

Memory

All forms of Data Storage on a computer

 From registers (tiny bits of memory on the CPU) through Random Access Memory (RAM) and to the Hard Disk Drive. All of these are used to store information



Faster, smaller, volatile

Slower, larger, more permanent

How does C use memory

- On the Hard Drive
- Our C source code files are stored on our Hard Drive
- Dcc compiles our source into another file, the executable program
- In Random Access Memory
- When we run our program, all the instructions are copied into RAM
- Our CPU will work through memory executing our instructions in order
- Our variables are stored in RAM as well
- Reading and writing to variables will change the numbers in RAM

A snapshot of a program in memory

What happens in memory when we run a program?

- Our Operating System gives us a chunk of memory
- Our program copies its instructions there
- Some space is reserved for declared variables
- The **Stack** is used to track the current state
- The stack grows and shrinks as the program runs
- The **Heap** is empty and ready for use
- We can use the heap to store data while the program is running

Our instructions

Variables

Empty space (known as the heap)

Current state (known as the stack)

There's more ... later

Computers and programs are highly complex

- This was just an overview
- As you go through your learning, you will unlock more information
- For now, we have enough understanding to continue using C

Arrays

When we need a collection of variables together

- Sometimes we need a bunch of variables of the same type
- We also might need to process them all
- Our current use of ints and doubles might not be able to handle this

Let's take a look at our current capability (and why we need arrays) . . .

An Example

Let's record everyone's marks at the end of the term

• We could do this as a large collection of integers . . .

```
int main (void) {
  int marksStudent1;
  int marksStudent2;
  int marksStudent3;
  int marksStudent4;
  // etc
```

If we want to test all these ints

We'd need a whole bunch of identical if statements

In this situation

- There's no way to loop through the integers
- Having to rewrite the same code is annoying and hard to read or edit
- So let's find a better way . . .

```
int main (void) {
    int marksStudent1;
    int marksStudent2;
    int marksStudent3;
    int marksStudent4;
    // etc
    if (marksStudent1 >= 50) {
        // pass
       (marksStudent2 >= 50) {
        // pass
    // etc
```

An Array of Integers

If our integers are listed as a collection

- We'll be able to access them as a group
- We'll be able to loop through and access each individual element


Arrays

What is an array?

- A variable is a small amount of memory
- An array is a larger amount of memory that contains multiple variables
- All of the elements (individual variables) in an array are the same type
- Individual elements don't get names, they are accessed by an integer index

Int

A single integer worth of memory



An array that holds 5 integers

Declaring an Array

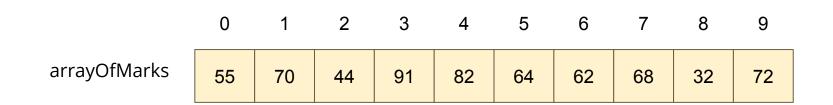
Similar, but more complex than declaring a variable

```
int main (void) {
   // declare an array
   int arrayOfMarks[10] = {0};
```

- int the type of the variables stored in the array
- [10] the number of elements in the array
- = {0} Initialises the array as all zeroes
- \bullet = {0,1,2,3,4,5,6,7,8,9} Initialises the array with these values

Array Elements

- An element is a single variable inside the array
- They are accessed by their index, an int that is like their address
- Indexes start from 0
- Trying to access an index outside of the array will cause errors



In this example, element 2 of arrayOfMarks is 44 and element 6 is 62

Accessing elements in C

C code for reading and writing to individual elements

```
int main (void) {
    // declare an array, all zeroes
    int arrayOfMarks[10] = {0};
    // make first element 85
    arrayOfMarks[0] = 85;
    // access using a variable
    int accessIndex = 3;
    arrayOfMarks[accessIndex] = 50;
    // copy one element over another
    arrayOfMarks[2] = arrayOfMarks[6];
    // cause an error by trying to access out of bounds
    arrayOfMarks[10] = 99;
```

Reading and Writing

Printf and scanf with arrays

- We can't printf a whole array
- We also can't scanf a line of user input text into an array
- We can do it for individual elements though!

The trick then becomes looping to access all individual elements one by one

User input/output with Arrays

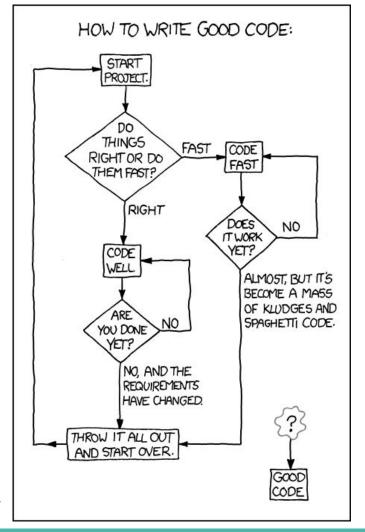
Using printf and scanf with Arrays

```
int main (void) {
    // declare an array, all zeroes
    int arrayOfMarks[10] = {0};
    // read from user input into 3rd element
    scanf("%d", &arrayOfMarks[2]);
    // output value of 5th element
   printf("The 5th Element is: %d", arrayOfMarks[4]);
    // the following code DOES NOT WORK
    scanf ("%d %d %d %d %d %d %d %d %d", &arrayOfMarks);
```

Break Time

Writing "good" code

- It's never going to be easy!
- It's an ongoing struggle



A Basic Program using Arrays

Let's make a program to track player scores in a game

- We have four players that are playing a game together
- We want to be able to set and display their scores
- We also want to be able to see who's winning and losing the game
- The game needs to know how many points have been scored in total, so we'll also find that

Break down the program

What are the individual elements we need to make?

- First we create an array
- Then we use indexes to access the individual players and enter scores
- We're going to need while loops to step through the array
- Most of the extra functionality we want will be done by looping through the array

Create the Array and populate it

Setting the elements using indexes (manually for now)

```
#include <stdio.h>
#define NUM PLAYERS 4
int main(void) {
    int scores[NUM PLAYERS] = {0};
    int counter;
    // assigning values directly to indexes
    scores[0] = 55;
    scores[1] = 84;
    scores[2] = 32;
    scores[3] = 61;
```

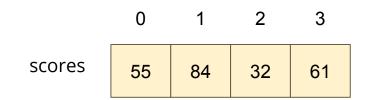
Let's loop through and see those values

Accessing all array elements by looping

```
// continued from last slide
// loop through and display all scores
int counter = 0:
while (counter < NUM PLAYERS) {</pre>
    printf(
        "Player %d has scored %d points.\n",
        counter,
        scores[counter]
    );
    counter++;
```

Now that we have our array

It will look a bit like this:



Next, we can loop through to find:

- The lowest
- The highest
- And the total

Finding particular values in an array

If we see all the values, we can easily find the highest

- We'll loop through all the values in the array
- We'll save the highest value we've seen so far
- Then replace it if we find something higher
- By the time we reach the end, we will have the highest value

Finding the highest score

```
int highest = 0;
int indexHighest = -1;
counter = 0;
while (counter < NUM PLAYERS) {</pre>
    if (scores[counter] > highest) {
        highest = scores[counter];
        indexHighest = counter;
    counter++;
printf(
    "Player %d has the highest score of %d.\n",
    indexHighest, highest
);
```

Finding the Total

This is even easier than the highest!

We just add all the values to a variable we're keeping outside the loop

```
int total = 0;
counter = 0;
while (counter < NUM_PLAYERS) {
    total += scores[counter];
    counter++;
}
printf("Total points scored across the players is %d", total);</pre>
```

Wait, what was that new syntax?

+= is another shorthand operator

It's used for accumulating values in a variable

```
int a = 0;
int b = 0;

// These two lines of code will do the same thing
a += 5;
b = b + 5;

// both a and b are now equal to 5
```

What about input into an array

Remember, we can't access the whole array, only individual elements

But we can definitely loop through the array entering values!

```
// assigning scores using user input
counter = 0;
while (counter < NUM_PLAYERS) {
    printf("Please enter Player %d's score: ", counter);
    scanf("%d", &scores[counter]);
    counter++;
}</pre>
```

A Score Tracker

We've built our first program using an array

- We've accessed elements by index to set their values
- We've looped through to access values to output
- We've looped through to find highest and lowest
- We learnt about accumulating values
- We've also looked at reading values into the array

What did we learn today?

Theory of a Computer

- A processor carries out operations
- Some memory stores information

Arrays

- Collections of identical variables
- Individual elements are accessed by indexes